


POCKET 2, SECTOR 24, ROHINI, DELHI

SESSION (2021-22)

HOLIDAY HOMEWORK

CLASS-K.G.



COLOUR AND DECORATE THE COVER PAGE.



BEAT THE HEAT!!

Dear Parents,

Summer Brings with it the ever smiling sun,scorching heat, ice-creams,shakes and Holidays!! It is time to have fun. Holidays helps to rejuvenate our kids. This summer, let's enrich their experiences, channelize their energy and spend the summer vacation constructively. So let's make their summer break fun filled with some exciting activities.

My Dear Students-

- 1. Spend quality time with your parents, siblings, relatives and friends.
- 2. Do login to Oxford Advantage and revise concepts taught from Learning Resources. Do Play Interactivities, see the videos and stories covered so far.

3. Revise all the work that is done till now in each and every subject. NOTE:

• Holidays' Homework must be the effort of the child. Parents must act as guides and facilitators but not substitutes to do the work. Holidays' Home work should be seen as an interesting activity that helps in mental and physical development of the child.







Kindly help your child to do it.

Morning Blessings: Help your child inculcate good habits like doing 'Surya Pranayam' and encourage them to greet all elders.

Fun With Books: Read English and Hindi stories to your child with morals and colorful illustrations.

Fun With Parents:


- Cook dinner together. Show your child how to measure 1 cup,1/2 cup,1teaspoon etc.
- Start naming the food groups when you serve.
- Let your child help in household chores like cleaning, windows, dusting and many more.
- Have walk together and talk to your kid about what he/she likes and dislikes etc.
- Help your child to learn the spelling of his/her name every day.

Hope you have great time ahead.



Help Mommy Dog find her Puppy


Observe the pattern given below and completethe next two shapes.



Find the names of the colours in the word grid.

Z	В	L	Α	С	к	Q	Y
x	z	М	N	В	L	х	Ο
Р	G	R	E	E	N	Q	R
В	L	U	E	Р	R	J	А
К	к	G	Q	Х	E	В	N
w	Y	R	Y	Х	D	Q	G
x	J	E	Р	I	N	к	E
V	E	Y	W	н	I	т	E

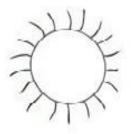
Colour the picture as directed.




- 8 circles red
- 5 triangles green
- 2 squares yellow
- 5 rectangles brown


- 2 hexagons orange
- 2 octagons purple
- 2 ovals blue


Write the missing numbers:























13




















Make things out of waste or used material in the best creative way you can. Like you can make penguins from water bottles, wall hangings from socks and many more.....



Colour the Picture.



ASSIGNMENT-8 Kids in the Kitchen

CHOCOLATE MUESLI



1.PLACE MUESLI IN A BOWL.

2.POUR MILK INTO A SMALL SERVING JUG OR GLASS. 3.COMBINE FRUIT IN A BOWL.

4.ADD & PINCH OF SUGAR AND CHOCOLATE ESSENCE.

5.MIX THEM WELL IN & BOWL.

6.PRESENT THE DISH ON A BREAKFAST TRAY.

It's Mothers Day!

Lets Celebrate Mothers Day on 9th May 2021 and make your mother feel special! Make a beautiful Mothers Day card for your mother .





It's time to explore Art...

Do Vegetable Printing in your Art File.



